

## **Features**

- •Carved beveled drawer detail
- •Tapered leg design
- •Top drawer is false front
- •Middle drawer is plumbing drawer
- •Bottom drawer is full drawer
- •Removable glass drawer dividers included

## Materials & Construction

- •Solid wood and veneer construction
- •Full plywood back panel, no cutout
- Dovetailed drawers
- •Pre-installed solid stainless steel hardware
- •Blum undermount full extension slow close slides
- •Durable, moisture resistant polyurethane finish
- ·Adjustable leveling feet

## **Options**

Available in:

CVCH3620369, Light Gray Oak paired with Brushed Pewter CVCH3621068, Weather Oak Drift paired with Iron Black

•Coordinating engineered stone tops:

TA36UCO93-8CS2

TA36UCO95-8CS2

TA36UCO96-8CS2

TA36UCO97-8CS2

TA36UCO98-8CS2

TA36UCO99-8CS2

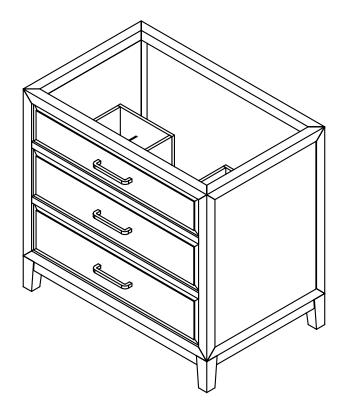
TA36UCO100-8CS2

TA36UCO101-8CS2

•Coordinating mirrors available

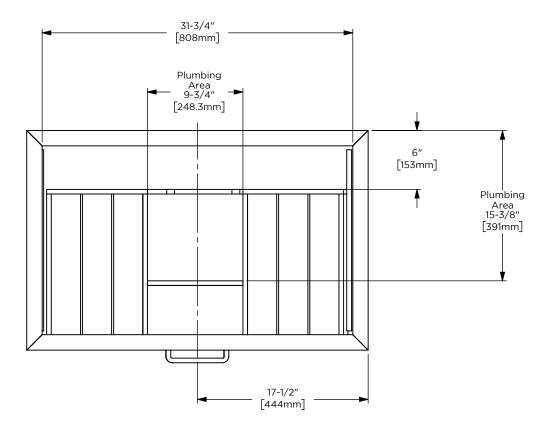
## Dimensions

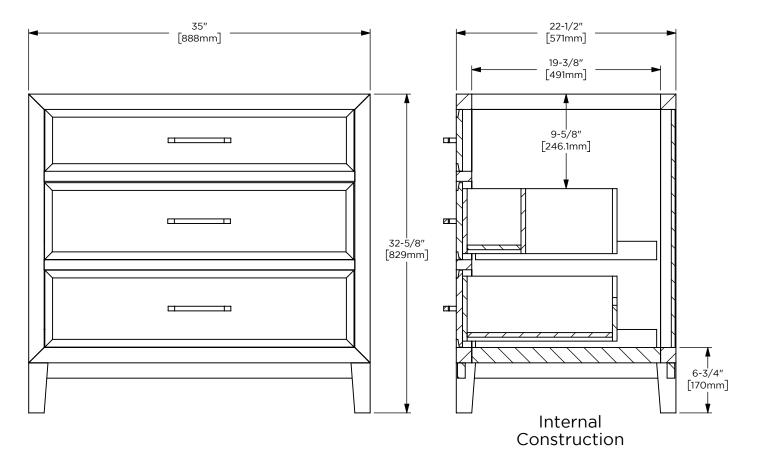
Width: 35" Height: 32-5/8" Depth: 22-1/2"



Model Number Key					
PRODUCT LINE	CATEGORY	COLLECTION	WIDTH	FINISH OPTIONS	OPTIONS
C = Craft Series	V = Vanity	CH = Chestnut	36"	(See above)	(See above)

Chestnut Hill 36" Vanity CVCH36





Chestnut Hill 36" Vanity CVCH36