

# **P2C1626 Cabinet - Specification Sheet**

#### **Features**

- Modular Cabinet combine multiple cabinets, lighting, or mirrors
- All cabinets are non-handed/reversible
- Mirrored interior with 3 adjustable, cantilevered glass shelves
- Cantilever shelving adjustable in 1" increments
- Includes installation hardware for recess mounting
- Can be recessed or surface mounted (surface mounting kit required)

#### **Optional Features & Upgrades**

- PORTRAY Quick Caddy (QUICKCADDY)
- PORTRAY Electric Upgrade (P2ELECTRIC)
- PORTRAY Sliding Magnification Mirror available for 16", 20", and 24" widths\*
- Blum 110° slow close hinges
- Polished edge or 3/4" beveled front mirror
- Modular design with multiple installation options (See options below).
- Other widths/heights available ranging 12" to 24" wide, 20" to 72" high
- Glass Bins (GLASSBIN3.25, GLASSBIN5.25, GLASSBIN8.5)
- \* This accessory cannot be added post-sale.

#### Construction

- · Rust free Satin anodized aluminum construction
- · Blum hinges standard
- 3 mirror design rear of cabinet and both sides of door

## **Codes/Standards Applicable**

- Electric Option Models are ETL certified to:
  - UL 962
  - CSA Standard C22.2 No. 68

## **Dimensions**

Width: 15-1/4" (387 mm) Height: 26" (660 mm)

Depth: 4-5/8" (117 mm) When surface mounted

7/8" (22 mm) When recessed

## **Installation Options**

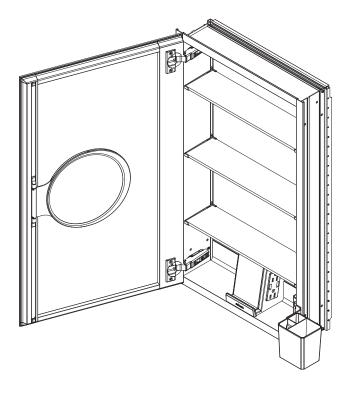
Recessed Mount - Rough Opening - 14-1/2" W x 25-1/4" H x 4" D (368 mm W x 641 mm H x 102 mm D)


Surface Mount (Single Cabinet) - Reference Surface Mount Kit when ordering (P2SMKIT)

**Pairs with Modular mirrors** 

Gangs to PL PORTRAY Series Cabinet - Reference PL PORTRAY

Ganging Kit when ordering (P2RMGKIT, P2SM-GKIT)





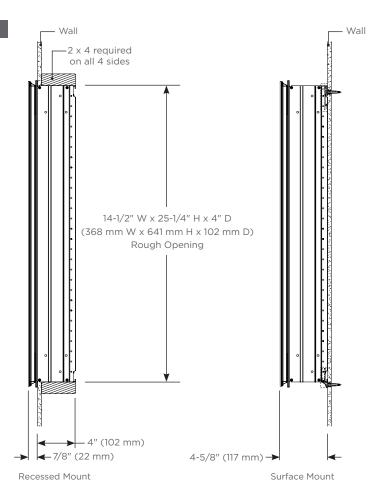
Ganging Cabinet-to-Cabinet Arrangement

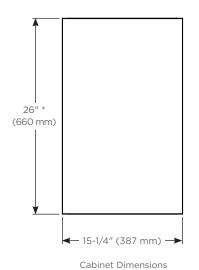
Model Number Key						
PL PORTRAY Series	Width	Height	Depth	Mirror Edge Style	Upgrade Option	
P2C	16	26	D4	FP = Polished Edge	BA = No Upgrade	FS = Storage Upgrade
				FB = Bevel Edge	SC = Slow Close Upgrade	TU = Electric Upgrade
					MM = Magnification Mirror Upgrade	FT = Storage and Electric Upgrade

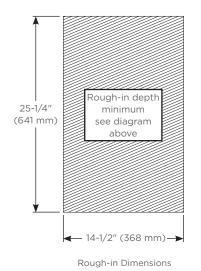
Page 1 of 2 USA/Canada: 1.800.877.2376 229-1530 rA 020121 www.robern.com

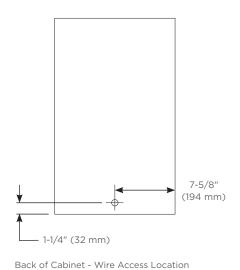
## **Electrical System**

- 120 VAC 60HZ 20A
- Field wire location as shown in drawing
- 1/2" conduit (Ø 7/8" actual) electrical knockout location shown below









\*Door is 1/8" (3 mm) smaller than cabinet