

# TLG09307U

## GM Wall-Mount Faucet – Short

#### **FEATURES**

- WaterSense<sup>®</sup> certified low-flow 1.2 gpm faucet
- Smooth handle control with COMFORT GLIDE<sup>®</sup> technology
- Diamond-Like Carbon (DLC) coated ceramic cartridge for ultimate durability
- Brass construction
- Lever handle
- Drain assembly not included

#### **COLORS/FINISHES**

- #CP Polished Chrome
- #PN Polished Nickel
- #BN Brushed Nickel

#### Made to Order

- #PFG Polished French Gold
- #PBR Polished Bronze
- #PBL Polished Black
- #PRG Polished Rose Gold
- #MBL Matte Black
- #BRG Brushed Rose Gold

#### **PRODUCT SPECIFICATION**

Product shall have a maximum flow rate of 1.2 gpm (4.5 lpm). Product shall have a brass construction. Product shall have lever handles. Product shall have a ceramic disk valve cartridges. Product shall be TOTO Model TLG09307U#\_\_\_\_.

#### CODES/STANDARDS

- Meets or exceeds ASME A112.18.1/CSA B125.1, NSF 61/NSF 372
- Certifications: IAPMO(cUPC), EPA WaterSense, State of Massachusetts and others
- Code Compliance: UPC, IPC, NSPC, CEC, DoE, NPC Canada, and others
- California Green Building Code, City of Los Angeles Water Efficiency Ordinance
- Complies with federal and state requirements as lead-free (weighted average of 0.25% lead or less)
- ADA compliant
- Complies with CA Prop 65 warning requirements



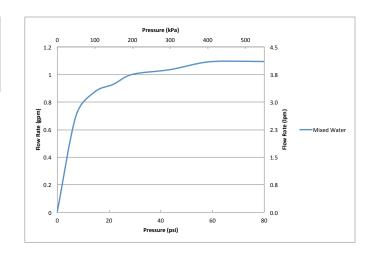




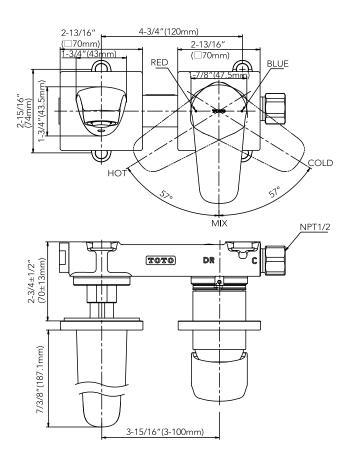
### GM Wall-Mount Faucet – Short

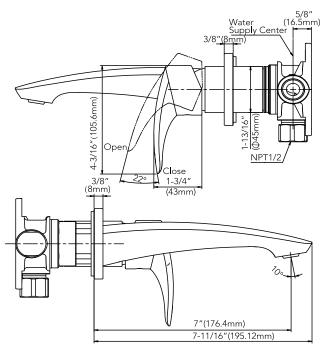
#### **SPECIFICATIONS**

Material	Brass
Maximum Flow Rate	1.2 gpm (4.5 lpm)
Warranty	Lifetime Limited Warranty (Residential Use) One Year (Commercial Use)



#### DIMENSIONS





These dimensions and specifications are subject to change without notice